

2Simple Spanish User Guide



Contents

Page:

Introduction 4 5 **Overview of Topics** Overview of Grammar 6 System Requirements 8 Installation 9 Network Installation 10 **Getting Started** Main Menu 11 Menu of Activities for each unit 12 Word Activities 13 Sentence Activities 14 15 Using Spanish **Teacher Options** 16 17-18 **Acknowledgements Copyright Information** 19 About 2Simple 20 Contact Information 21

4 Introduction

"2Simple Spanish is a fun, interactive and creative way to learn Spanish and has been designed to support both the non-specialist and the specialist primary teacher. The program is packed with enjoyable songs, stories and games to engage the children as they learn the vocabulary and grammar. Altogether, there are over 200 activities covering the first two years of the QCA scheme of work, in 12 units such as My Family, The Classroom, Animals and Food.

The multi-sensory teaching methods reinforce Spanish words and sentence structures in many different contexts while the engaging games keep children motivated. Children can also make cards, posters, diaries or leaflets using creative tools, clipart and Spanish phrases or free typing. This supports them in using their Spanish in an enjoyable, real and creative context.

Spanish-speaking robots support the non-specialist teacher and encourage children to listen carefully as they watch the robot's lip movements. There are also a wealth of suggestions to follow up and reinforce the learning away from the computer."

- Julie Steer Education Consultant.

QCA Scheme of Work - Year 3	2Simple Spanish Units	
1. Yo	A. My Family	
	B. The Classroom	
2. Canciones y juegos (numbers)	C. Numbers	
3. ¡Vamos a celebrarlo! (months)	D. The Months of the Year	
3. ¡Vamos a celebrarlo! (verbs)	E. Sports and Hobbies - Stage 1	
4. Retratos (colours)	F. Colours	
4. Retratos (body)	H. The Human Body	
5. Los cuatro amigos (farm animals)	G. Animals Stage 1	
6. Cultivando unas cosas (vegetables)	J. Food Stage 1	
QCA Scheme of Work - Year 4	2Simple Spanish Units	
7. ¡A bordo! (transport and places)	K. Transport	
8. La paga (toys and money)	M. Pocket Money	
8. La paga (numbers 20-50)	C. Numbers	
9. ¡Cuéntame un cuento! (song)	H. The Human Body	
10. La vida deportiva (sports)	E. Sports and Hobbies	
10. La vida deportiva (healthy food)	J. Food	
11. El Carnaval de los animales (zoo animals)	G. Animals	
12. ¿Qué tiempo hace? (weather and clothes)	L. Weather	

6 Overview of Grammar

	2Simple Unit	Sentence examples
Plurals	The Classroom Food - Stage 1 The Human Body - Stage 1	Hay dos gomas en la mesa. Me gustan las judías. Ella tiene los ojos verdes
Negatives	Food Stage 1 Animals Stage 2	No me gustan las patatas. La tortuga no vive en el mar. El ratón no es marrón. Es gris.
Questions	Food - Stage 1 Pocket Money Sports and Hobbies - Stage 2	¿Te gusta… ? ¿Qué comida te gusta? ¿Cuánto cuesta… ? ¿Es bueno para tu salud?
Adjectives	Colours The Human Body Stage 1 Animals Stage 1	El libro es rojo. Ella tiene los ojos verdes. La oveja es gris.
Verbs	Sports and Hobbies Animals	Juego al fútbol. Hago natación. Corro muy bien. La tortuga se mueve lentamente.
Months	The Months of the Year - Stage 1	
Days of the week	The Months of the Year - Stage 2	
Time - O'clock	Food - Stage 2	A la una en punto me como un bocadillo.
Sentences with a clause	Weather	Hoy es martes y está nevando. Cuando Ilueve, necesitas un paraguas.
Simple descriptions	Animals - Stage 2	El elefante vive en la selva.

Operating Systems: Windows 2000 / XP / Vista Hard Drive: 450MB of free space

	<u>Minimum</u>	Recommended
Processor:	Pentium 2 500MHz	Pentium 4 2.33GHz
Memory:	512MB	1GB
Display:	800x600	1024x768

CD-ROM Drive Required for Installation Standard Mouse, Keyboard Sound card & speakers Printer - optional

An MSI install is included on the disc.

Requires Adobe Flash Player to be installed (included on the CD-ROM). For more information about Flash player minimum requirements please check: <u>http://www.adobe.com/products/flashplayer/systemreqs/</u>

On the lowest specs we recommend you run the software in low quality. To set the quality please access the teacher options (CTRL+SHIFT+ the letter "o"). If you still encounter performance issues, please visit our support site (details below) for further advice.

Adobe Reader required to view the user guide and other documents. (Available on CD-ROM).

If you require further help, please do not hesitate to contact our technical support on (+44) 020 8203 1781 or <u>www.2Simple.com/support</u>

8 Installation

1. Put the CD in the drive.

2. The install menu should appear on your screen automatically. (On Vista, before you get the install menu you will first get a screen asking you to confirm if you want to run Autorun.exe. Click this option.)

3. If the install menu does not automatically appear:

- Double-click 'My Computer' on your desktop. (On Vista, click the Windows icon on the bottom left of your screen and then click 'Computer'.)
- Double-click the CD drive and then double-click the "Autorun" file which has a 2Simple Spanish icon.

4. Follow the instructions on screen to complete the installation (On Vista the User Account Control will ask if you want to run setup.exe. Click "Allow".) This will install your software & add a shortcut from the 'start menu' and desktop to 2Simple Spanish.

Please note: 2Simple Spanish has many audio and video files; the install file is almost 500MB in size - one of the largest for a 2Simple program. The time taken to install the program is potentially 5 minutes or more, depending on the speed of your computer. When you first insert the cd, you should get an "autorun" menu which presents you with 3 options - install 2Simple Spanish, install Adobe Flash Player, and browse the CD. If you click to install, you will get a window which appears with "Preparing to install". This window will stay on screen for a few minutes, depending on your computer. The installation has not crashed - it is just copying the setup file to a temporary location on your local hard drive. After this, you should get the first installation screen appearing, asking you to click NEXT. Continue through the rest of the screens until the progress bar appears and the installation itself starts. You will need to wait at least 1 minute before the progress bar starts to move. Once the progress bar starts to move, you will have to wait a further few minutes until it completes. We regret that the installation process takes so long but this is unavoidable due to the size of the program.

2Simple Spanish is designed to work on ALL networks. Please refer to: <u>www.2simple.com/support</u> for more detail on the instructions below as well as other useful support info. For further help, please contact us via our website or email: <u>support@2simple.com</u>

Three ways to install 2Simple Spanish on a network:

1) Use the MSI included on the cd to allocate the program across all machines on a network

This is our recommended method for installing across a network for all 2Simple programs, and has the benefit of not needing to go to each machine to install the software (unlike methods 2 and 3). You can download detailed instructions for this from our support website. The MSI is designed for Windows 2000 and 2003 domain architecture, with Win 2000+ clients. Most 2Simple programs also require Adobe Flash Player on each machine. An install for this is located on the CD but it is preferable to install the latest version from <u>www.adobe.com</u>

2) Install on each local machine

This may be the best option if you have a small number of computers or do not have a Windows 2000 / 2003 domain architecture.

3) Install on server only

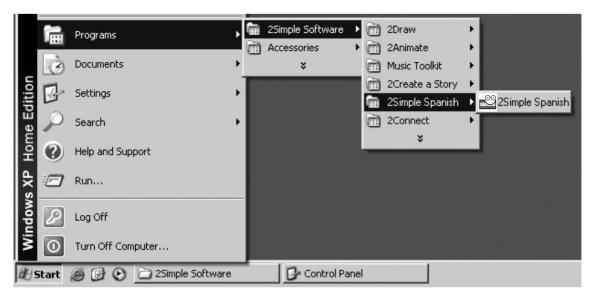
While this method is supported for 2Simple Spanish, it can be time-consuming as it is still necessary to visit each machine and install certain files locally (see below). Note that this method is not possible for all 2Simple programs - see our support site for more information.

- · Install the software on the server and create shortcuts to the program for the clients.
- · On each local machine:
 - · Run the appropriate "DLL installer" (available from our support site).
 - · Install Adobe Flash Player (available on the CD or from www.adobe.com)

Please note that due to the media-intensive nature of the program, we recommend running it from the local machine rather than across the network.

¹⁰ Getting Started

Click Start - Programs - 2Simple Software - 2Simple Spanish

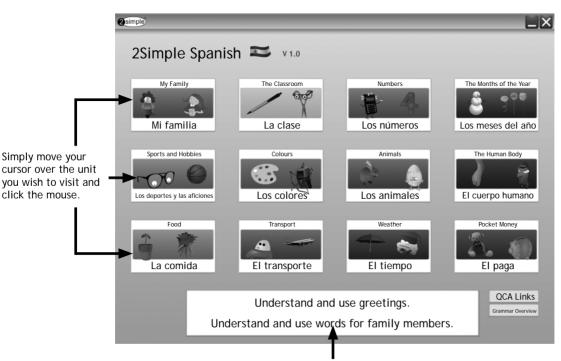


Or double-click on the 2Simple Spanish icon on your desktop.



2Simple Spanish will now launch and take you straight to the main menu.


Main Menu 11



As you move your cursor over each unit, the text in this box summarises the topics and learning in the unit.

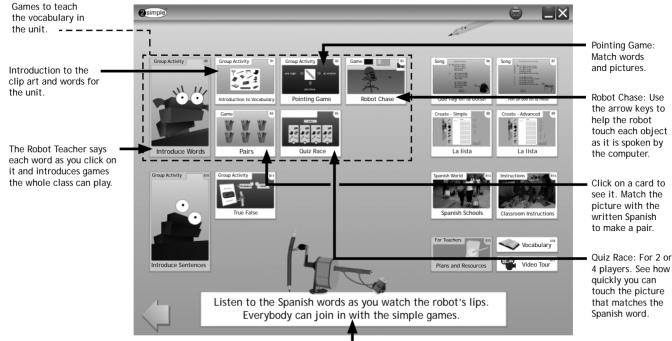
12 Menu of Activities for each unit

This is the unit menu for the Animals unit and is typical of how the other unit menus look.



Move your cursor over a button and an explanation of the activity appears in this box.


Word Activities ¹³



Move your cursor over a button and an explanation of the activity appears in this box.

¹⁴ Sentence Activities

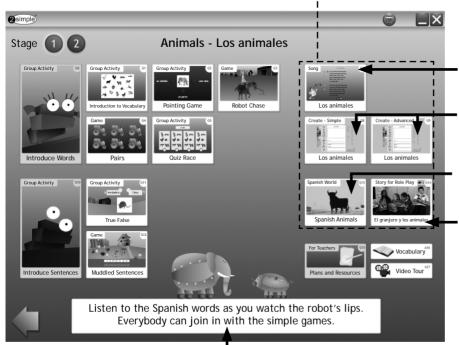
The games in this section teach the sentence structure used in the unit.



Move your cursor over a button and an explanation of the activity appears in this box.

Using Spanish 15

The activities in this area help children speak and use Spanish.



Many units have songs written by an English primary school teacher to help children learn Spanish. They are sung line-by-line for the children to repeat and learn, or you can hear the whole song.

Most units have creative screens at simple and advanced level. Children drag Spanish phrases and clipart to create a poster or list. They can free type or draw as well. The text and clipart have spoken Spanish when clicked.

Most units have activities to help children learn about Spanish culture using authentic photographs from Spanish-speaking countries.

Some units have stories for children to listen to and role play. These have a choice of Spanish voices or English children's voices to give confidence to other English children to have a go.

Move your cursor over a button and an explanation of the activity appears in this box.

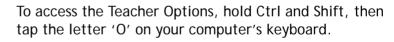
16 Teacher Options

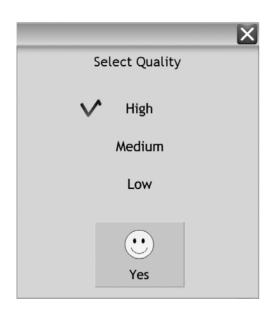
+

☆

+

Ctrl





This box allows you to select the quality that you would like 2Simple Spanish to run on on your PC.

This will depend on the speed of your PC.

For further information, please see 'System Requirements' on page 7 of this user guide.

Acknowledgements

17

Daniel Morisco: Developer Elin Bjorkelund: Artist, Designer Julie Steer: Writer Krisztina Konzella: Quality Assurance Checker Nigel Canin Max Wainewright

Translation and Spanish Voices

Alpha CRC Itd Sonia Perez Juan Antonio Boneu Fondevilla Sonia Espejo Rivas Jorge Roda Escaja Ana Ivey Katie Hart Children from Bell Lane School, Hendon

<u>Music</u>

Jill Jenkins : Songwriter Diana Klimiuk : Singer Richard Hawkins : Music

Schools

Bell Lane School Hendon Glebe School Harrow Norbury School Harrow

Children

Dania, Armando, Vinojah, Angela, Rosa, Niki, Dylan, Eric, Divya, Przemyslav, Dayrina, Kamila, Emil & Gibran

Photography

Stuart Hunter

Photographers

Spanish World / The Classroom

Chaz Derham :	Street sign
Yoann Grange:	Children
Christoffer A. Andersen:	Holiday
Rosa Ochoa:	School bags
Dermot Roantree:	Museum visit
Martin Fisch:	School yard

Numbers

Siemon Gillebaart: Alfonso Megido/11Rue: Ángel Salguero: Israel Ortiz de Zárate: Argentinian street sign Fishing tackle Number statues Boats

18 **Acknowledgements**

The Months of the Year

Jennifer Paga: Richard Hornshaw Avmeric Bernard Hans Proppe: Thomas Eagle: Jorge Luna: Victoria Richards David Yerga, Heart Industry:

Sports and Hobbies

Oskar Moreno Gómez Chris Beckett James Ng: Michael Reeve lane lones.

Colours

Howard Somerville Franz Stifter Austria lavier Gutiérrez Marcos Carolina de Oliveira-Arkaninger/Manu Escudero, Spain: Candles Tania Ho-

Transport

Markus Silvola: Lucie Rutten Kaori Kurita: Eneko Ametzaga: Christof Damian:

Flamonco La Tomatina Las Fallas Day of the Dead Easter procession San Fermín Feria de Abril Reach

Cervantes statue Guitar plaving Football **Baskethall** Aztec football

Elamenco dresses Parc Güell Colourful building Dveing wool Fundació Joan Miró

> Burro taxi Traffic Motorcycles Airplanes and boat Bicycles

Animals

lill Compton. Fd Latawiec: Iwona Polog: Aleiandra Contreras: Sian Hughes Siemon Gillebaart Håkan Uragård: Ulrich Guehring: lavier Baztan

Food

Larry Miller: Avmeric Bernard Benedict Wallis Carly Lutzmann: Yoann Grange: Sarah Thai Siew Ming:

Weather

Stiin van Weezel Brian Bruner Daniel Camargo: Daniel Ng: Lisa Donner Sjoerd:

Pet wash Bull board Graffiti Stray cats Wild boar Llamas Animal and crafts market Gauchos Dogs

Tapas Making of churros Paella Food stall Menu Churros on plate

Temperature Brazo Norte boat Rain Rainbow Rain in Chavin Peru Mini Tornado

... and last but not least, everyone at 2Simple.

Copyright & Trademarks ¹⁹

The software described in this document is a proprietary product of 2Simple Software Ltd and is furnished to the user under a license for use as specified in the license agreement. The software may be used or copied only in accordance with the terms of the agreement. Information in this document is subject to change without notice and does not represent a commitment on the part of 2Simple Software Ltd. No part of this document may be reproduced, transmitted, transcribed, stored in any retrieval system, or translated into any language without the express written permission of 2Simple Software Ltd.

Trademarks

2Simple, 2Simple Software, and 2Simple Spanish are trademarks of 2Simple Software Ltd. Adobe Reader is a registered trademark of Adobe Systems. Flash player are trademarks of Adobe Systems in the United States and other countries. All other trademarks and registered trademarks mentioned in this document are the property of their respective owners.

Copyright

Copyright © 2009, 2Simple Software Ltd. All Rights Reserved. 2Simple Software, United Kingdom info@2simple.com • www.2simple.com 2Simple Spanish + User Guide - 1st (UK) Edition - Version - 1.0.0 (July 2009) Author: Julie Steer, Ashley Goldstein, 2Simple Software Ltd. Developer: Daniel Morisco, Elin Bjorkelund, 2Simple Software Ltd. Consultant: Julie Steer

²⁰ About 2Simple

All our software is designed on the following principles:

Simplicity of use: The software has evolved in the classroom to meet the needs of very young pupils. It is simple to learn and simple to use. There are no 'wrong buttons' to press.

Transfer of skills: All our software has a common look and feel. It is designed to take pupils from what is familiar towards standard Windows[™] interfaces.

Developed in the classroom for the UK curriculum: The software has been developed to meet the needs of the UK curriculum. It has been tested and refined in the classroom, and has evolved based on research and suggestions from teachers.

Video of ideas for activities: All our software comes with a large number of ideas for use and tutorials. These take the form of short videos which run on the computer and teach staff and pupils to use the software in an appropriate curriculum context.

Emphasis on creativity: Making the software simple allows pupils to focus on the content of their work. Whilst the software is powerful, it is the pupils who are creating, not the computer.

Reading age: Many pupils are held back by complex language in some software packages. Our software uses simple icons and appropriate text, ensuring reading age is not a barrier to ICT learning.

Independent use: The simplicity of the software, combined with the use of video, makes the software ideal for independent use.

You can contact us:

For general information: info@2simple.com

For support issues:

www.2Simple.com/support or support@2simple.com

Tel: (+44) 020 8203 1781 Fax: (+44) 020 8202 6370

You can write to us:

2Simple Software Enterprise House 2, The Crest Hendon, London UK NW4 2HN

Faulty Media

Should the CD ROM develop a fault we will replace it free of charge.